

Richland School District (WA)

Family Survey Spring 2022 Family Survey



Report created by Panorama Education



Summary

Topic Description	Results	Benchmark
Barriers to Engagement Factors that can create challenges for families to interact with or become involved with their child's school. Survey-takers responded to the question, "How big of a problem are the following issues for becoming involved with your child's current school?"	73% 4 since last survey	Oth - 19th percentile compared to others nationally
Family Engagement The degree to which families become involved with and interact with their child's school.	19% • 5 since last survey	40th - 59th percentile compared to others nationally
Family Support Families' perceptions of the amount of academic and social support that they provide their child with outside of school.	69% • 2 since last survey	20th - 39th percentile compared to others nationally
Learning Behaviors Families' perceptions of their child's learning-related behaviors.	25% ▼2 since last survey	Oth - 19th percentile compared to others nationally

51 responses

PANORAMA

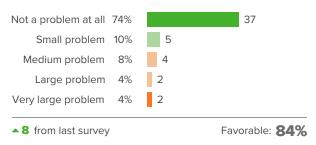


Barriers to Engagement

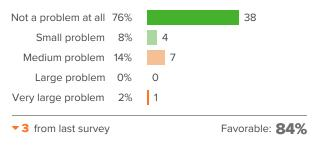


How did people respond?

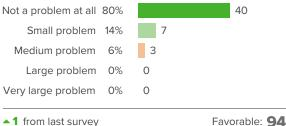
Q.1: How big of a problem is the following issue for becoming involved with your child's current school: Childcare needs?



Q.2: How big of a problem is the following issue for becoming involved with your child's current school: Transportation-related challenges?

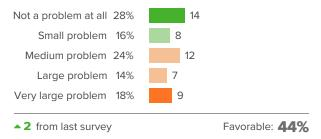


Q.3: How big of a problem is the following issue for becoming involved with your child's current school: Concerns about getting to the school safely?



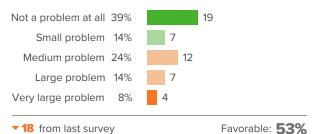
Favorable: 94%

Q.4: How big of a problem is the following issue for becoming involved with your child's current school: How busy your schedule is?

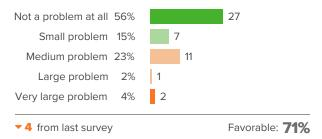




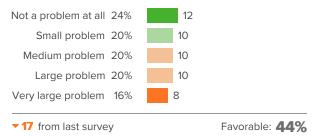
Q.5: How big of a problem is the following issue for becoming involved with your child's current school: School staff seem too busy?



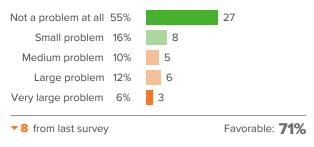
Q.6: How big of a problem is the following issue for becoming involved with your child's current school: You feel unsure about how to communicate with the school?



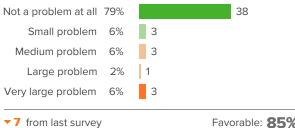
Q.7: How big of a problem is the following issue for becoming involved with your child's current school: The school provides little information about involvement opportunities?



Q.8: How big of a problem is the following issue for becoming involved with your child's current school: The school is not welcoming to parents?

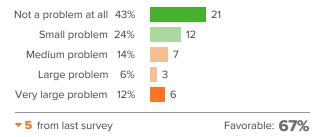


Q.9: How big of a problem is the following issue for becoming involved with your child's current school: The school does not communicate well with people from your culture?



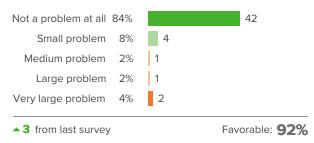
Favorable: 85%

Q.10: How big of a problem is the following issue for becoming involved with your child's current school: You do not feel a sense of belonging with your child's school community?





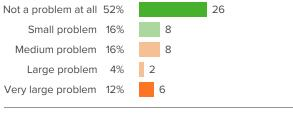
Q.11: How big of a problem is the following issue for becoming involved with your child's current school: Negative memories of your own school experience?



Q.12: How big of a problem is the following issue for becoming involved with your child's current school: Your child does not want you to contact the school?

▲ 5 from last survey		Favorable: 96%
Very large problem 0%	0	
Large problem 0%	0	
Medium problem 4%	2	
Small problem 10%	5	
Not a problem at all 86%		42

Q.13: How big of a problem is the following issue for becoming involved with your child's current school: You worry that adults at the school will treat your child differently if you raise a concern?



9 from last survey

Favorable: 68%

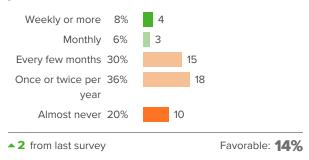


Family Engagement

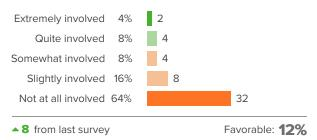


How did people respond?

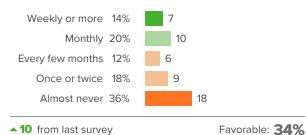
Q.1: How often do you meet in person with teachers at your child's school?



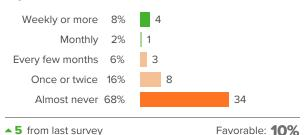
Q.2: How involved have you been with a parent group(s) at your child's school?



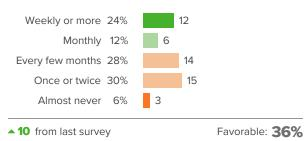
Q.3: In the past year, how often have you discussed your child's school with other parents from the school?

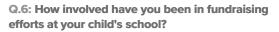


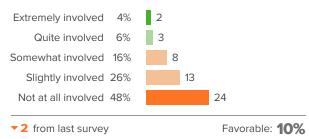
Q.4: In the past year, how often have you helped out at your child's school?



Q.5: In the past year, how often have you visited your child's school?







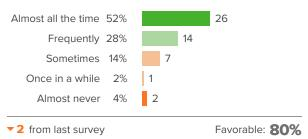


Family Support

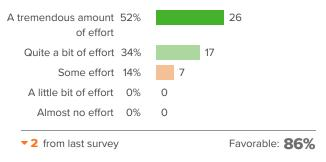


How did people respond?

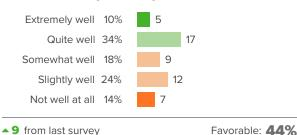
Q.1: How often do you have conversations with your child about what his/her class is learning at school?



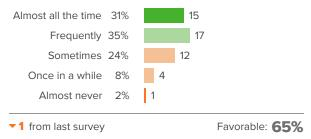
Q.2: How much effort do you put into helping your child learn to do things for himself/herself?



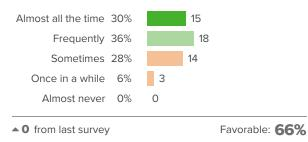
Q.3: How well do you know your child's close friends?



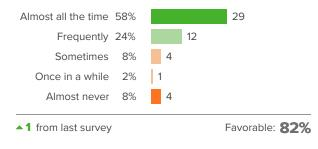
Q.4: How often do you help your child understand the content s/he is learning in school?



Q.5: How often do you help your child engage in activities which are educational outside the home?



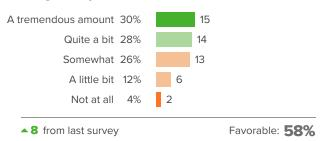








Q.7: To what extent do you know how your child is doing socially at school?



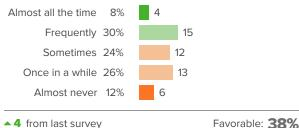


Learning Behaviors



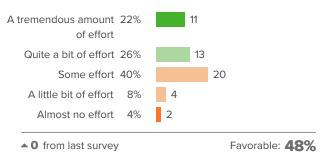
How did people respond?

Q.1: How often does your child read for fun?

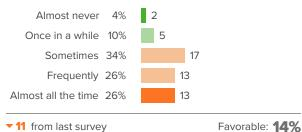


▲ 4 from last survey

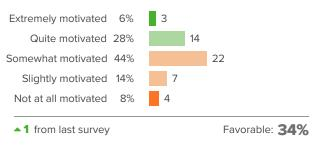
Q.2: How much effort does your child put into schoolrelated tasks?



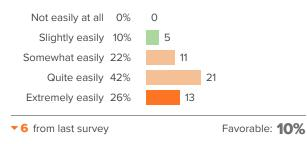
Q.3: How often does your child struggle to get organized for school?



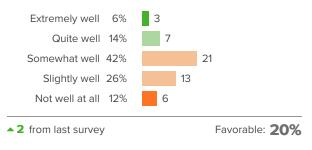
Q.4: How motivated is your child to learn the topics covered in class?



Q.5: When working on school activities at home, how easily is your child distracted?



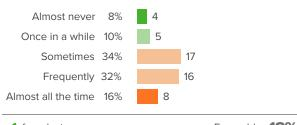
Q.6: On average, how well does your child work independently on learning activities at home?







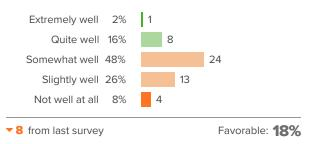
Q.7: How often does your child give up on learning activities that s/he finds hard?



▲1 from last survey

Favorable: 18%

Q.8: In general, how well does your child learn from feedback about his/her work?



Background Questions

How did people respond?

Q.1: What grade is your child in?

Pre-Kindergarten	4%	2
Kindergarten	0%	0
1st grade	6%	3
2nd grade	8%	4
3rd grade	6%	3
4th grade	12%	6
5th grade	14%	7
6th grade	10%	5
6th grade 7th grade		5 3
0		
7th grade	6% 6%	3
7th grade 8th grade	6% 6% 6%	3
7th grade 8th grade 9th grade	6% 6% 6%	3 3 3

Q.2: What services does your child have through Special Education?

